Community Strengths



100% Feel it is important for their children to graduate from high school.

100% Feel it is important for their children to attend college.

73.3% Know most of their childrens friends very well.




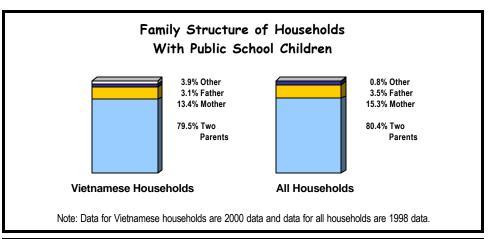


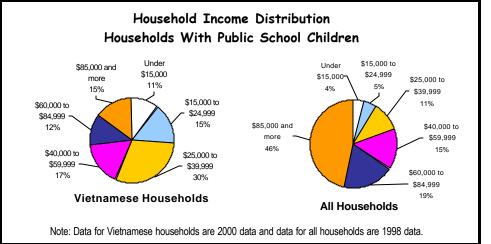
94.7% Believe the people of the United States make their family feel welcome.

96.2% Feel Fairfax County is their home.

65.3% Would be willing to volunteer some of their time to improve their neighborhood.







Household Size		
	Vietnamese	All
	Hhlds.	Hhlds.
Two Person	3.0%	5.9%
Three Person	13.5%	27.4%
Four Person	33.1%	41.8%
Five Person	24.8%	16.4%
Six Person or More	25.6%	8.4%
Average Size	4.81	3.98
Average Number of		
Persons Under 19	2.06	1.87
Average Number of		
Persons 19 yrs +	2.75	2.12
•		

Vietnamese	All
Hhlds.	Hhlds.
16.9%	3.7%
18.5%	11.3%
14.5%	13.4%
19.4%	19.3%
10.5%	16.0%
20.2%	36.4%
\$ 553	\$ 966
\$ 1,408	\$ 1,548
61.2%	72.6%
	Hhlds. 16.9% 18.5% 14.5% 19.4% 10.5% 20.2% \$ 553 \$ 1,408

Note: Data for Vietnamese households are 2000 data and data for all households are 1998 data.

Profile of Vietnamese Parents and Guardians

Employment Status		
	Men	Women
Employed	95.3%	79.8%
Unemployed	1.9%	9.2%
Not in Labor Market	2.8%	10.9%

Hours Worked Per Week	Men	Women
20 or Fewer Hours	1.0%	2.1%
21 to 30 Hours	2.0%	11.6%
31 to 40 Hours	65.7%	65.3%
11 to 50 Hours	21.6%	15.8%
More Than 50 Hours	9.8%	5.3%

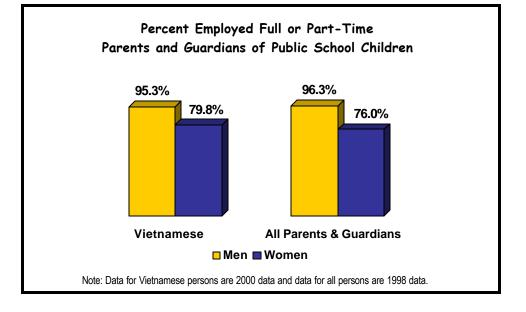
Working Multiple Jobs		
	Men	Women
Work Multiple Jobs	10.1%	5.5%


Citizenship		
	Men	Women
Citizen	67.0%	59.0%
Desire Citizenship	33.0%	39.3%
Don't Want Citizenship	0.0%	1.6%

Educational Attainment		
	Men	Women
Less Than 7th Grade	4.7%	11.4%
7th to 12th Grade	29.9%	38.2%
HS Degree or GED	22.4%	20.3%
Some College	7.5%	4.1%
Associate Degree	7.5%	8.9%
BS Degree	18.7%	13.8%
Post Graduate	9.3%	3.3%
Other	0.0%	0.0%

Years in United States		
	Men	Women
Fewer Than 5 Years	12.2%	13.0%
5 To 9 Years	26.2%	35.8%
10 to 14 Years	18.7%	17.1%
15 Years or More	43.0%	34.1%

Years in Fairfax County		
,	Men	Women
Fewer Than 5 Years	18.9%	21.3%
5 To 9 Years	25.5%	35.2%
10 to 14 Years	23.6%	19.7%
15 Years or More	32.1%	23.8%






94.3% Have at least one parent or guardian who is employed.

61.2% Are homeowners.

63.0% Have at least one parent or guardian who speaks English very well or well.



39.8% Desire to improve the English skills of their family members.




50.8% Are able to save money on a regular basis for future needs.

Note: The data in this report are based on a sample of 133 households. The results of this sample are representative of the approximately 1,900 households with children enrolled in Fairfax County Public Schools that indicated their primary language as Vietnamese. As of January 2000, Fairfax County had a projected 353,400 households.

http://www.co.fairfax.va.us/service/dsm/default.shtm

Department of Systems Managemeric For Human Services 12011 Government Center Parkway Fairfax, VA 22035 A Community Sampler





Department of Systems Management for Human Services Fairfax County, Virginia